Desktop Shopping Vendor Setup & Usage

Introduction Desktop Shopping is the ability to order and purchase parts from within CCC° Estimating and CCC° Repair Workflow. Users can set up both manual and electronic vendors, receive live quotes, and, for some vendors, receive promotional codes for specific parts. Users can place those electronic orders while writing the estimate.

> Note: Feature differences between Estimating and Repair Workflow will be identified where appropriate.

> This document includes a series of job aids that provide information on the following:

- Action Center
- Vendor setup for Electronic Parts Ordering
- Live Ouotes
- Placing Electronic Orders
- Viewing Parts Ordered Electronically

Contents You first need to add/activate a vendor. Please refer to the Action Center Vendor Configuration job aid to add vendors that are waiting to be set up. You will then be able to set up the vendor (that you have added) for electronic parts ordering.

Торіс	See Page
Vendor Setup for Electronic Parts Ordering	2
Live Parts Pricing	7
Place Electronic Orders	12
Viewing Parts Ordered Electronically	14

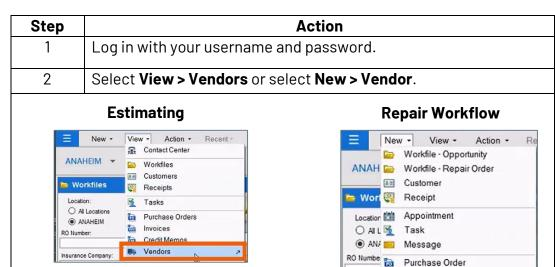


CCC[©] LEARNING ©2019-2022. CCC Intelligent Solutions Inc. All rights reserved. CCC[®] is a trademark of CCC Intelligent Solutions Inc.

Vendor Setup for Electronic Parts Ordering

Introduction Live parts pricing allows you to get real time guotes for parts and order those parts electronically while writing an estimate in CCC° Estimating or Repair Workflow. First, you must configure your system with preferred vendors to use electronic parts ordering.

Vendor Configuration Follow the steps below to configure electronic vendors:



Note: The Arrow next to Vendors/Vendo indicates that the system will navigate to cccone.com web client when clicked.

	=		New	-	Viev		Action	•	Re
		-		Wor	kfile - (Opport	unity		
	AN/	AH		Wor	kfile - F	Repair	Order		
			8.E	Cust	omer				
	🖕 W	orl	্য	Rec	eipt				
	Loca	stion	111	Арр	ointme	nt			
	0.	AI L	5	Tas	k				
	۲			Mes	sage				
	RO Nur	nbe	2	Purc	hase (Order			
	L	_	110	Invo	ice				
-	Insuran	ice	ice I	Crec	lit Men	no - Pa	rts Retur	n	
ſ	L	_	1	Crec	lit Men	no - Pa	rtial Cre	dit	
o the	Owner	La	<u>a</u>	Ven	dor				R

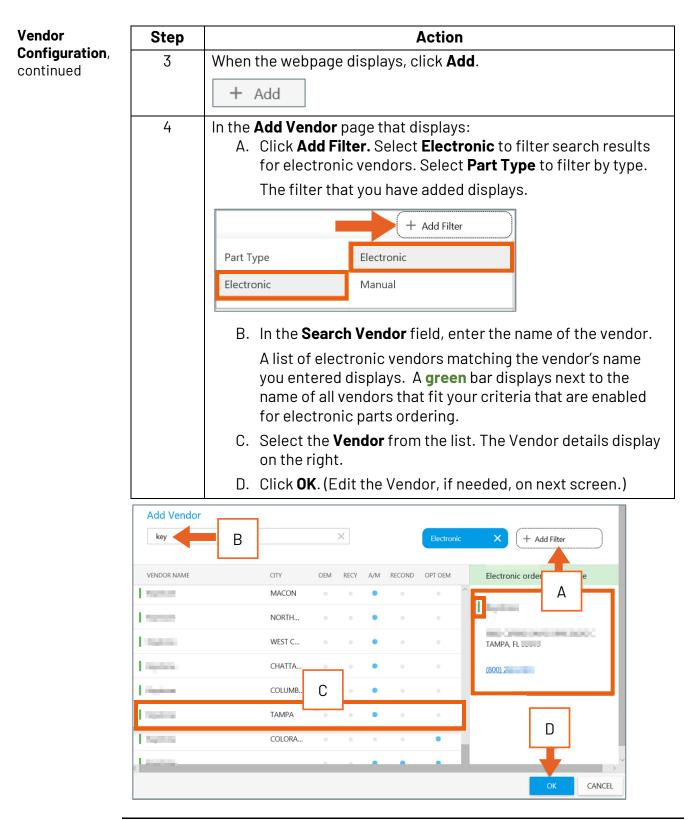
Only Repair Workflow has Preferred Vendors.

Search by v		Q			Status = Active only	× + Add filter
+ Add						
ACTIVE VENDOR NAME	OEM RECY	Y A/M RECOND	OPT OEM PRIMARY PHON	IE ADDRESS	SERVICES	DISC % ISSUES
• A	•	0 0	• (80C	3805	Parts and Sublet	0.0 1 issue
• A		• •	• (800	7614	Parts and Sublet	20.0
			• (407	300	Parts and Sublet	0.0 1 issue

Continued on next page



CCC[©] LEARNING ©2019-2022. CCC Intelligent Solutions Inc. All rights reserved. CCC[®] is a trademark of CCC Intelligent Solutions Inc.



Continued on next page

CCC LEARNING ©2019-2022. CCC Intelligent Solutions Inc. All rights reserved. SERVICES CCC° is a trademark of CCC Intelligent Solutions Inc.

Vendor	Step					Action		
Configuration , continued	5		e follo • V	owing 'endo i	information r: Name ar	ow display the v on is displayed f nd address of th ypes the electro	or each ve e vendor.	endor:
				DEM, R DEM.	ecycled, A	ftermarket, Reo	conditione	d, and Optional
Search by vendor		Q					Active only	× + Add Filter
+ Add	OFM F	RECY A/M	RECOND	OPT OEM	PRIMARY PHONE	ADDRESS	SERVICES	Click to view additional filter options.
* Stock	•	• •			(800)		Parts and Sublet	100.0
• 1-800		• •	0	٠	(800)	Augusta, 10798-111	Parts and Sublet	0.0
* •		• •	•	•	(555)		Parts and Sublet	0.0
	ally enabled ay a green bar.	• •	0	•	(315)		Parts and Sublet	0.0
★ ● Distributing In	с.	• •	0	•	(800)		Parts and Sublet	0.0
AUTO SALVAG	E •	• •			(800)		Parts and Sublet	0.0

Editing and Viewing Vendor Details

Note: You page:	I can also click the vendor to view two buttons on this
💉 Edit	Deactivate
Edit	Click to access the Vendor page.
Deactiva	te Click to deactivate the vendor.
	The deactivated vendor will display in the Inactive vendor page.

Continued on next page



Vendor	Step		Action
Configuration , continued	6		ails page displays listing all information that used endor profile in the Estimating client.
		Scroll down to v vendor:	iew options that are displayed for selected
		General	Displays general information.
		Services	Services the selected vendor provides.
		Preferred Vendor	Displays only if Parts and Sublets service is selected. To indicate it as a preferred vendor for Repair Workflow, click the Configure Preferred Vendor Settings link and click Yes . If multiple locations, you will see locations to configure.
	Part Types	Displays only if Parts and Sublets service is selected.	
		Vehicle Makes	Parts for Vehicle make the selected vendor supplies.
		Orders	Displays discounts, expected delivery, default payment type, etc.
		Notifications	Displays email address entered for notifications.
		Contacts	Contact information.
		Notes	Enter comments as needed.
		To modify any o then click Save .	f these options, select the option you need and

Note: Two tabs display, Vendor and Locations. The Locations tab will display if the selected vendor is part of an MSO. Click this tab to configure vendor for multiple locations.

Display Name *	Primary Phone * (562) 111-2222 x	Phone Type Business	÷
LOS ANGELES. CA 123 Main St	Alternate Phone		e scroll bar to other options.
Cerritos, CA 90703	Fax	view	other options.
	Email Address		
	Website		



Disabling Electronic	You can d	isable electronic ordering on any electronic enabled vendor.
Ordering	Step	Action
	1	In the General section of the Vendor Detail page, click the Enabled button - it will display Disabled. Click Save when done.
		Note: The selected vendor will be disabled for electronic ordering. It will display orange bar next to it.

VENDOR LOCATIONS		
GENERAL		
Display Name *	Primary Phone * (562) 111-2222 x	Phone Type Business
LOS ANGELES, CA	Alternate Phone	Phone Type
123 Main St Cerritos, CA 90703	Fax	
	Email Address	
	Website	
Is disabled for electronic ordering Disabled		
Unfortunately, you're missing out on the benefits of electronic ordering.		



Live Parts Pricing

Introduction Once you have vendors set up, you can then view live parts pricing while writing your estimate in CCC° Estimating or CCC° Repair Workflow.

Getting Live Quotes while Writing the Estimate

Stop		Action		
Step				
1	Select View > Workfi	les.		
2	Click the workfile from	m the list or create	a new one:	
	Note: In Estimating,	Workfiles may be c	onverted to Jobs.	
	In Repair Workflow, V be converted to Repa	Vorkfiles begin as (nay
7	•			
3	Go to the Estimate ta category you need.	ib. Un the MUTUR p	anei, select the part	
		ental Vehicle Estimate Rates	Attachments Total Loss Notes Events	_
	Contads Insurance Inspection R	ental venicie Estimate Rates	Attachments IotaiLoss Notes Events	
	Lines Other Charges Totals			
	A N * O Est Line Oper			
	A N * O Est Line Oper			
	A N * O Est Line Oper			
	A N * O Est Line Oper			
	A N * O Est Line Oper			
	MOTOR Part Codes			
	MOTOR Part Codes	STEERING WHEEL	REAR BUMPER	
	MOTOR Part Codes Filter - Frame - Search for Parts Q PAINT IDENTIFICATION INFORMATION LABELS	STEERING WHEEL WINDSHIELD	MISCELLANEOUS OPERATIONS	
	MOTOR Part Codes Filter - Frame - Search for Parts Q PAINT IDENTIFICATION INFORMATION LABELS FRONT BUMPER	WINDSHIELD COWL		
	MOTOR Part Codes Filter - Frame - Search for Parts Q PAINT IDENTIFICATION INFORMATION LABELS FROMT BUMPER GRILLE	WINDSHIELD COWL INSTRUMENT PANEL	MISCELLANEOUS OPERATIONS	
	MOTOR Part Codes Filter - Frame - Search for Parts Q PAINT IDENTIFICATION INFORMATION LABELS FRONT BUMPER GRILLE FRONT LAMPS	WINDSHIELD COWL INSTRUMENT PANEL CONSOLE	MISCELLANEOUS OPERATIONS	
	MOTOR Part Codes Filter - Frame - Search for Parts Q PAINT IDENTIFICATION INFORMATION LABELS FRONT BUMPER GRILLE FRONT LAMPS RADIATOR SUPPORT	WINDSHIELD COWL INSTRUMENT PANEL CONSOLE RESTRAINT SYSTEMS	MISCELLANEOUS OPERATIONS	
	MOTOR Part Codes Filter - Frame - Search for Parts Q PAINT IDENTIFICATION INFORMATION LABELS FRONT BUMPER GRILLE FRONT LAMPS RADIATOR SUPPORT COOLING 2.4 LITER	WINDSHIELD COWL INSTRUMENT PANEL CONSOLE RESTRAINT SYSTEMS SEATS & TRACKS	MISCELLANEOUS OPERATIONS	
	MOTOR Part Codes Filter - Frame - Search for Parts Q PAINT IDENTIFICATION INFORMATION LABELS FRONT BUMPER GRILLE FRONT LAMPS RADIATOR SUPPORT COOLING 2.4 LITER AIR CONDITIONER & HEATER	WINDSHIELD COWL INSTRUMENT PANEL CONSOLE RESTRAINT SYSTEMS SEATS & TRACKS ROOF	MISCELLANEOUS OPERATIONS	
	MOTOR Part Codes Filter - Frame - Search for Parts Q PAINT IDENTIFICATION INFORMATION LABELS FRONT BUMPER GRILLE FRONT LAMPS RADIATOR SUPPORT COOLING 2.4 LITER	WINDSHIELD COWL INSTRUMENT PANEL CONSOLE RESTRAINT SYSTEMS SEATS & TRACKS	MISCELLANEOUS OPERATIONS	
	MOTOR Part Codes Filter - Frame - Search for Parts Q PAINT IDENTIFICATION INFORMATION LABELS FRONT BUMPER GRILLE FRONT LAMPS RADIATOR SUPPORT COOLING 2.4 LITER AIR CONDITIONER & HEATER HOOD	WINDSHIELD COWL INSTRUMENT PANEL CONSOLE RESTRAINT SYSTEMS SEATS & TRACKS ROOF PILLARS, ROCKER & FLOOR	MISCELLANEOUS OPERATIONS	
	MOTOR Part Codes Filter - Frame - Search for Parts PAINT IDENTIFICATION INFORMATION LABELS FRONT BUMPER GRILLE FRONT LAMPS RADIATOR SUPPORT COOLING 2.4 LITER AIR CONDITIONER & HEATER HOOD FENDER ELECTRICAL	WINDSHIELD COWL INSTRUMENT PANEL CONSOLE RESTRAINT SYSTEMS SEATS & TRACKS ROOF PILLARS, ROCKER & FLOOR FRONT DOOR	MISCELLANEOUS OPERATIONS	
	MOTOR Part Codes Filter - Frame - Search for Parts Q PAINT IDENTIFICATION INFORMATION LABELS FRONT BUMPER GRILLE FRONT LAMPS RADIATOR SUPPORT COOLING 2.4 LITER AIR CONDITIONER & HEATER HOOD FENDER	WINDSHIELD COWL INSTRUMENT PANEL CONSOLE RESTRAINT SYSTEMS SEATS & TRACKS ROOF PILLARS, ROCKER & FLOOR FRONT DOOR REAR DOOR	MISCELLANEOUS OPERATIONS	
	MOTOR Part Codes Filter - Frame - Search for Parts Q PAINT IDENTIFICATION INFORMATION LABELS FRONT BUMPER GRILLE FRONT LAMPS RADIATOR SUPPORT COOLING 2.4 LITER AIR CONDITIONER & HEATER HOOD FENDER ELECTRICAL ENGINE / TRANSAXLE 2.4 LITER	WINDSHIELD COWL INSTRUMENT PANEL CONSOLE RESTRAINT SYSTEMS SEATS & TRACKS ROOF PILLARS, ROCKER & FLOOR FRONT DOOR REAR DOOR BACK GLASS	MISCELLANEOUS OPERATIONS	
	MOTOR Part Codes Filter - Frame - Search for Parts Q PAINT IDENTIFICATION INFORMATION LABELS FRONT BUMPER GRILLE FRONT LAMPS RADIATOR SUPPORT COOLING 2.4 LITER AIR CONDITIONER & HEATER HOOD FENDER ELECTRICAL ENGINE / TRANSAXLE 2.4 LITER EXHAUST SYSTEM 2.4 LITER EMISSION SYSTEM WHEELS	WINDSHIELD COWL INSTRUMENT PANEL CONSOLE RESTRAINT SYSTEMS SEATS & TRACKS ROOF PILLARS, ROCKER & FLOOR FRONT DOOR REAR DOOR BACK GLASS QUARTER PANEL FUEL SYSTEM US PARTS REAR SUSPENSION	MISCELLANEOUS OPERATIONS	
	MOTOR Part Codes Filter + Frame + Search for Parts Q PAINT IDENTIFICATION INFORMATION LABELS FRONT BUMPER GRILLE FRONT LAMPS RADIATOR SUPPORT COOLING 2.4 LITER AIR CONDITIONER & HEATER HOOD FENDER ELECTRICAL ENGINE / TRANSAXLE 2.4 LITER EXHAUST SYSTEM 2.4 LITER EMISSION SYSTEM WHEELS FRONT SUSPENSION	WINDSHIELD COWL INSTRUMENT PANEL CONSOLE RESTRAINT SYSTEMS SEATS & TRACKS ROOF PILLARS, ROCKER & FLOOR FRONT DOOR REAR DOOR BACK GLASS QUARTER PANEL FUEL SYSTEM US PARTS REAR SUSPENSION REAR BODY & FLOOR	MISCELLANEOUS OPERATIONS	
	MOTOR Part Codes Filter - Frame - Search for Parts Q PAINT IDENTIFICATION INFORMATION LABELS FRONT BUMPER GRILLE FRONT LAMPS RADIATOR SUPPORT COOLING 2.4 LITER AIR CONDITIONER & HEATER HOOD FENDER ELECTRICAL ENGINE / TRANSAXLE 2.4 LITER EXHAUST SYSTEM 2.4 LITER EMISSION SYSTEM WHEELS	WINDSHIELD COWL INSTRUMENT PANEL CONSOLE RESTRAINT SYSTEMS SEATS & TRACKS ROOF PILLARS, ROCKER & FLOOR FRONT DOOR REAR DOOR BACK GLASS QUARTER PANEL FUEL SYSTEM US PARTS REAR SUSPENSION REAR BODY & FLOOR	MISCELLANEOUS OPERATIONS	

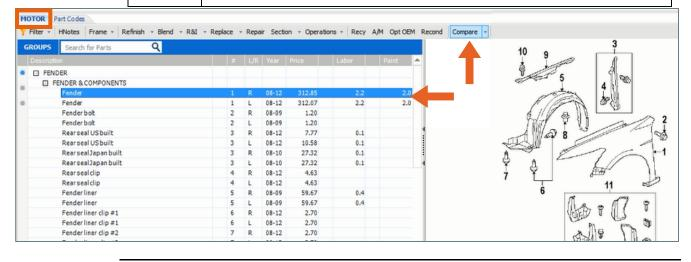
You can get live quotes from electronically enabled vendors while writing the

Continued on next page



©2019-2022. CCC Intelligent Solutions Inc. All rights reserved. CCC[®] is a trademark of CCC Intelligent Solutions Inc.

Getting Live	Step		Action			
Quotes while Writing the	4	All available p	part types within the selected part category display.			
Estimate , continued		Select the desired part and click Compare to view live quoted results from your electronic vendors for all part types.				
		You can also	select the following actions to display live quotes:			
		Replace	Displays live quotes on replaced parts			
		Recy	Displays live quoted results from electronic vendors for aftermarket parts only. Also displays any catalog parts available.			
		A/M	Displays live quoted results from electronic vendors for aftermarket parts only. Also displays any catalog parts available.			
		Opt OEM	Displays lived quoted results from electronic vendors for optional OEM parts only. Also displays any catalog parts available.			
		Recond	Displays live quoted results from electronic vendors for reconditioned parts only. Also displays any catalog parts available.			



Continued on next page



Getting Live	Step	Action
Quotes while Writing the Estimate, continued	5	The parts results screen displays listing catalog parts and live quotes parts. Any promotional parts will display when using the Compare option. These appear if available with the selected part type choice when using any of the other search options. For example, while using AM search button, you will see Catalog parts, AM parts, and promo parts.
		Note: Remember that parts listed with a green bar next to the vendor name are quoted and may be ordered electronically.
		When selecting a quoted part, a green bar is displayed at the bottom of the screen. This bar includes additional information about the part from the vendor.
		Photos of the part may also be included. When photos exist, you can click on the photo thumbnail to view a larger image.
RT Fender course		Select the desired part and click Add .

🖥 All parts (23) 👻								н н	Add Manua	illy 🔳 Gui
Description		Vendor	Part #	Delivery Days	Ext. Price \$	Labor Hours	Paint Hours	Total \$	Total \$ Diff	Margin \$
OEM	*		60211SVAA90ZZ	next run	228.10	1.8	1.8	476.84	60.05 🔺	72
OEM	*		60211-SVA-A90ZZ	1 day	228.10	1.8	1.8	476.84	60.05 🔺	45
OEM	*		60211-SVA-A90ZZ	1 day	228.10	1.8	1.8	476.84	60.05 🔺	57
\$ OPT OEM: (Promo)	*		60211-SVA-A90ZZ	1 day	172.63	1.8	1.8	416.79		34
SOPT OEM: (Promo)			60211-SVA-A90ZZ	1 day	172.63	1.8	1.8	416.79		
\$ OPT OEM: (Promo)	*		0211SVAA90ZZ	3 days	172.63	1.8	1.8	416.79		51
\$ OPT OEM: (Promo)	* I		211-SVA-A90ZZ	1 day	172.63	1.8	1.8	416.79		69
\$ OPT OEM: (Promo)	*		0211SVAA90ZZ	next run	172.63	1.8	1.8	416.79		55
0 RECY: CPE,RED,000,NICE!	*		A20782	next run	175.00	1.6	1.8	409.40	-7.39 🔻	43
B RECY: Fender 2DR,LX R, CPE,	★		~182851167	4 days	140.00	1.6	1.8	371.51	-45.28 🔻	35
A RECY: Fender CPE, R.,S#\$R8116	*		~190906195	4 days	142.00	1.6	1.8	373.68	-43.11 🔻	35
A RECY: Fender CPE, R.,S#\$TF485	*		~192559308	4 days	142.00	1.6	1.8	373.68	-43.11 🔻	35
B RECY: Fender CPE, R.,S#\$YR082	*		~191375099	4 days	135.00	1.6	1.8	366.10	-50.69 🔻	33
A RECY: Fender CPE, R.,S#\$YR720	*		~195807602	4 days	135.00	1.6	1.8	366.10	-50.69 🔻	33
A RECY: Fender R, CPE,	*		~192101973	4 days	142.00	1.6	1.8	373.68	-43.11 🔻	35
Replace Opt OEM Fender coupe; V	V-PANEL, R-F	R- (DOT) CCC Promotional Pricing	: Honda Promotional Pricin	ıg. delivery ti	ime :24 Hrs					0 Pł
Promotional Price: \$172.63; Quote	# 318080004	, Expires: 11/25/2018								no p
22 parts quoted									Add	Cance

Continued on next page



Getting Live Quotes while Writing the Estimate, continued

Step	Α	ction			
•	Note: Estimating only users wil have vendors set up electronica		e p	oromo c	odes if th
6	If you are selecting a recycled p time as needed and click OK .	oart, spec	ify	any add	litional la
	Add Labor Ti	ime			×
1					All Guides
	Additional Operation	RightLeft		Labor	Refinish
	Refn edges	14	P	0.0	0.5
	R&IAccessory items	-	-	0.0	0.0
	Aim headlamps		-	0.0	0.0
	R&IAntenna		-	0.0	0.0
	Anti-corrosion material application	14	-	0.0	0.0
	Battery tray	-	-	0.0	0.0
	R&I Bumper	-	-	0.0	0.0
	Caulk(non-OEM), undercoat or sound insulate on		-	0.0	0.0
	Clean or recondition parts or assemblies		-	0.0	0.0
	Component, or Transfer (bolt-on, riveted or weld	-	-	0.0	0.0
	Cutting, pulling or pushing collision damaged part	-	-	0.0	0.0
	Stripe tape, decals or labels	-	\sim	0.0	0.0
	Drilling, modification or fabrication of mounting hol		-	0.0	0.0
	R&I Electrical wiring and components	-	-	0.0	0.0 、
	Information on these pages may be superseded by information red in footnotes attached to specific suggested labor operation time	1 3.		ОК	Cancel

Continued on next page



Getting Live	All parts that are selected display on the Estimate Lines tab.
Quotes while	
Writing the	The Checkout icon also displays the number indicating the number of electronic
Estimate,	parts you selected. Static parts do not display in the Checkout cart.
continued	
	Nete: Static parts that are added to the estimate peed to be ordered manually

Note: Static parts that are added to the estimate need to be ordered manually.

Each time a catalog OEM part is added to the estimate or any quoted part (OEM, ARO, Recy, the number in the checkout cart increases.

Save Sav	re and Print lose File	Send Low	*	Ate Properties \$ Rates and Rules Operation * IDelete Estimate Estimate View View Actions Workfile	900 195 0				
		ce Inspection	Rental Ve	hicle Estimate Rates Attachments Total Loss Notes Events	\$1,482.0	08 over t	breshold	Preliminary Estimat	te v
Lines	Other Charg			Description	Qty	Price	Ext. Price	Labor	Paint
		3 Repl		Bumper cover w/o fog lamps	1	380.32	380.32		2.8
		4		Add for Clear Coat	0	0.00	0.00	0.0	1.1
		5		FRONT LAMPS	0	0.00	0.00	0.0	0.0
		6 Repl		RT Headlamp assy	1	340.38	340.38	0.5	0.0
		7		Aim headlamps	0	0.00	0.00	0.5	0.0
		8 Repl		LT Headlamp assy	1	340.38	340.38	Ind.	0.0
		9		FENDER	0	0.00	0.00	0.0	0.0
		10 Repl	LKQ	RT fender assy	1	200.00	200.00	1.9	2.0
		11		Add for Clear Coat	0	0.00	0.00	0.0	0.8
••		12 Repl	A/M CAPA	LT Fender	1	221.00	221.00	2.2	2.0
		13		Overlap Major Non-Adj. Panel	0	0.00	0.00	0.0	-0.2
		14		Add for Clear Coat	0	0.00	0.00	0.0	0.4
		15		Add for Edging	0	0.00	0.00	0.0	0.5
		16		Add for Clear Coat	0	0.00	0.00	0.0	0.1



Place Electronic Orders

Introduction Once you have identified the parts and the vendors that you want to purchase, you can then place the order electronically if you selected electronic vendors. This job aid describes how to place your order.

Use the following steps to place an electronic purchase order for the selected

Placing Electronic Orders

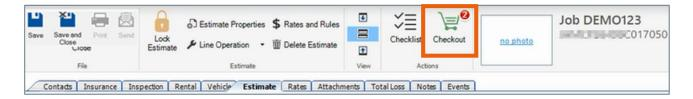
parts.	nowing steps to place an electronic parenase of der for the selected
Step	Action
1	If you are using Repair Workflow, you must convert from Opportunity to Repair Order to be able to checkout. Otherwise, go to Step 2.
2	Once you have selected all of your parts, click the Checkout icon.
	Note: If you have added OEM catalog parts to the estimate and you have OEM electronic vendors configured for this vehicle make, then the checkout process will attempt to get live quotes for all of the OEM catalog parts.
3	 Once a quote response is received for the OEM catalog parts, the Checkout form displays all quoted parts on the estimate. 1. Select parts that you wish to order electronically by clicking the boxes. If the selected part is no longer available, the inventory will grey out - you may need to select another vendor on the PO. 2. Click Order. Note: If you have selected a catalog part and received live quotes in the Checkout page, you must select the vendor to buy from. This page displays only electronic parts. Static parts will not display.
	Checkout \$2,553.5
	OE Dealer Demo * FOOTER select foote \$2,553.51
	FRONT BUMPER 57702CA280 Bu 3 days FRONT LAMPS 84002CA392 LT 3 days
	✓ FRONT LAMPS 84002CA392 LT 3 days ✓ FRONT LAMPS 84002CA382 RT 3 days
	HOOD 57229CA0009P Hoo 3 days
	ELECTRICAL 23300AA730 Star 3 days
	Image: Control of the second secon

Continued on next page

CCC[©] LEARNING ©2019-2022. CCC Intelligent Solutions Inc. All rights reserved. CCC[®] is a trademark of CCC Intelligent Solutions Inc.

Placing
Electronic
Orders,
continued

Note: Clicking the Order button sends an order to the specified electronic vendor. The Checkout icon on the workfile is updated to reflect the number of parts remaining to order. This will also reflect parts that are not selected or ordered.





Viewing Parts Ordered Electronically

Viewing Parts You can view parts that you have ordered electronically anytime on the Parts that were tab or from the Checkout screen as follows: Ordered Electronically

Step			Actio	n		
1			t action on the	workfile.		
	The Check	out form	displays.			
2	Click the H	istory tal	ο.			
			DEMO123 - Checkout			- 🗆 🗙
`≓ Che	eckout					\$332.60
Order	History					tocal wyoiscounts
DEMO12 Insurance	3 : Company		2009 HOND Accord Sedan LX-	P Automa	\$1,482.08	7050
~ •			FOOTER			\$132.60
₹ FE	ENDER	HO1240173PP	A/M CAPA LT Fender	1 day	221.00	132.60
~ •			FOOTER select footer			\$200.00
₹ Ft	ENDER	~130416269	LKQ RT fender assy	6 days	200.00	200.00
					Order	Cancel
3	Checkout H	listory lis	sts the electron	ic purchas	e order you	sent to
	the vendor	•				
	Click Drint	Proviow	to view details	of the cloc	tronio nuro	hasa
	order.	Fleview			ti onic pui c	liase
			DEMO123 - Checkout	t		- 🗆 🗙
∖⊒ Ch	eckout					\$332.60
Order	History					total w/discounts
DEMOI					\$1,482.08	
Insuranc	e Company		2009 HOND Accord Sedan LX	-P Automa	3403400	17050
Created	PO Number	Vendor Na		Expected	Order Total S	Statu
03/28/2017 11:31 A	M DEMO123-PO-003		03/29/2017 11:30 AM	a 03/28/2017 06:31 PI		Complete Print Preview 🙁
	ki					

Continued on next page



Viewing Parts Ordered Electronically, Continued

ewing Parts	Step		ΑΑ	ction					
that were Ordered Electronically, continued	4	The electronic purchase order document includes the following information: • Vendor name and contact information						wing	
ntinueu		Vehicle information							
		• Electronic Ouote Number							
		• Vendor	Order Numbe	r once co	onfir	med			
		• Parts 0							
			Iuereu						
		3	lectronic Purchase Ord	er (Complete)				
	PO Number: Vendor:		511.	Job Number: Estimator: Ordered By:	DEM	10123			
	20-11-00-00 ST	DEMO123-PO-003 (Complete Maria Canada I de Amaria	511.	Job Number: Estimator:	DEM 3/28				
	Vendor:	DEMO123-PO-003 (Complete management i di liment PHOENIX, AZ 85040	511.	Job Number: Estimator: Ordered By: Order Date: Required Date:	DEM 3/28	8/2017			
	Vendor:	DEMO123-PO-003 (Complete management i di liment PHOENIX, AZ 85040	e) Vehicle Inform	Job Number: Estimator: Ordered By: Order Date: Required Date:	DEM 3/28 3/29	8/2017	2017050	l,	
	Vendor: Phone: Year: Make: Model: Style: Color:	DEMO123-PO-003 (Complete Martines PHOENIX, AZ 85040 (111) 111-1111 2009 HOND Accord Sedan LX-PAutomati	e) Vehicle Inform	Job Number: Estimator: Ordered By: Order Date: Required Date: alton VIN: Mileage In: License: Trim Code: Paint Code: Production Dat	DEM 3/28 3/29	8/2017 9/2017	017050		*
	Vendor: Phone: Year: Make: Model: Style: Color: Ordered	DEMO123-PO-003 (Complete Martines PHOENIX, AZ 85040 (111) 111-1111 2009 HOND Accord Sedan LX-PAutomatic 4D SED	e) Vehicle Inform ic PZEV Quote # 18254, Ve	Job Number: Estimator: Ordered By: Order Date: Required Date: Elfon VIN: Mileage In: License: Trim Code: Paint Code: Production Date ndor Order # Part Type	DEM 3/28 3/29 e: : 1641 List	8/2017 9/2017		Extended Cost \$	
	Vendor: Phone: Year: Make: Model: Style: Color: Ordered (Line Qty 1 3 1	DEMO123-PO-003 (Complete PHOENIX, AZ 85040 (111) 111-1111 2009 HOND Accord Sedan LX-PAutomati 4D SED Part Number Stock Number 1 04711TA0A90ZZ SKU800426631	e) Vehicle Inform ic PZEV . Quote # 18254, Ve Description FRONTBUMPER OEM Bumper cover w/o fog lamps	Job Number: Estimator: Ordered By: Order Date: Required Date: Elfon VIN: Mileage In: License: Trim Code: Paint Code: Production Date ndor Order # Part Type	DEM 3/28 3/29 e: : 1641 List	8/2017 9/2017 7 Est	Unit	Extended	~
	Vendor: Phone: Year: Make: Model: Style: Color: Ordered (Line Qty 1 3 1 5 6 1	DEMO123-PO-003 (Complete PHOENIX, AZ 85040 (111) 111-1111 2009 HOND Accord Sedan LX-PAutomati 4D SED Part Number Stock Number 04711TA0A902Z SKU800426631 33100TA0A01 SKU800425794	e) Vehicle Inform ic PZEV . Quote # 18254, Ve Description FRONTBUMPER OEM Bumper cover w/o fog	Job Number: Estimator: Ordered By: Order Date: Required Date: alion VIN: Mileage In: License: Trim Code: Production Dab ndor Order # Part Type	DEM 3/28 3/29 : 1641 List Price \$	8/2017 9/2017 7 Est Sales \$	Unit Cost \$	Extended Cost \$	

